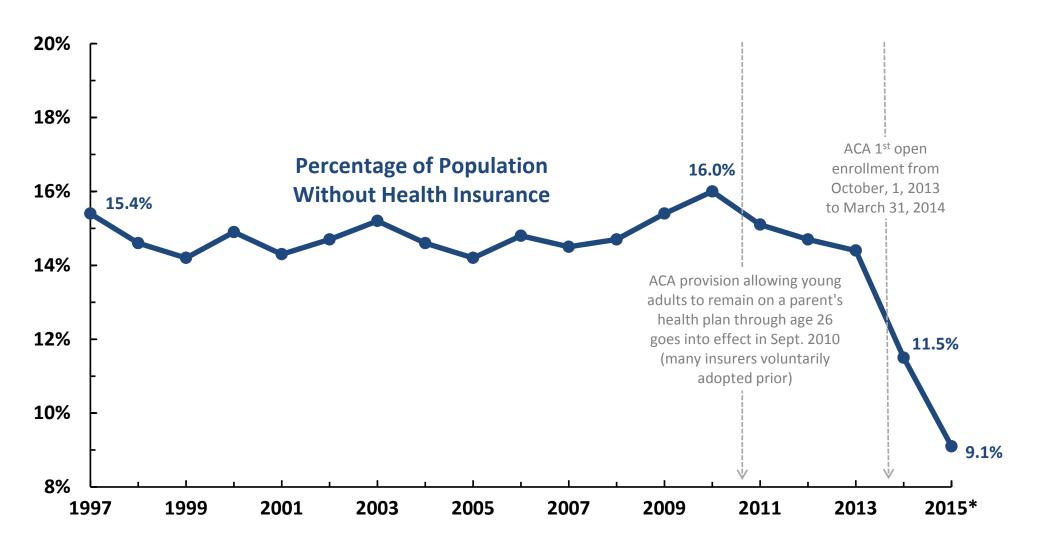
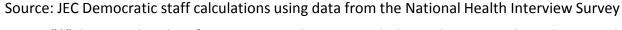
Percentage of Population Without Health Insurance Has Declined as ACA Takes Effect



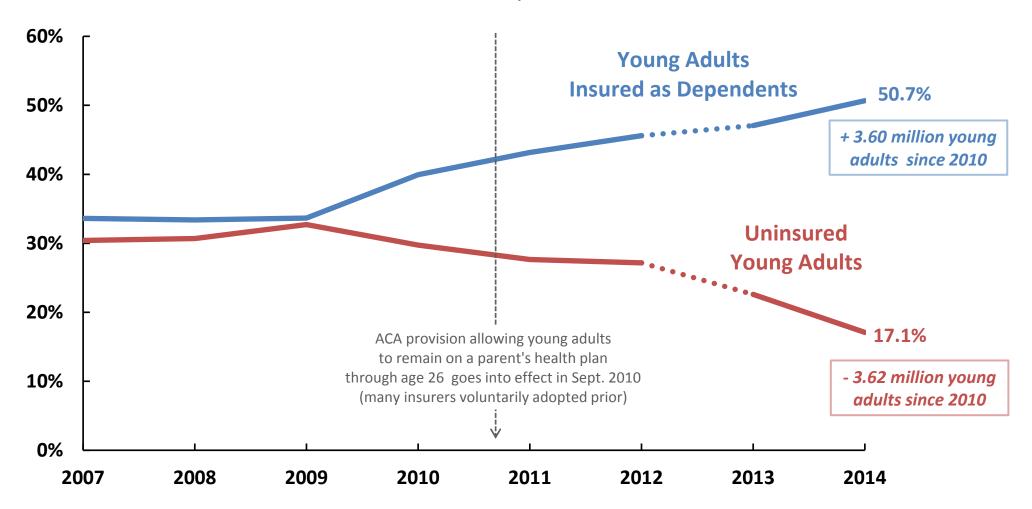


Notes: "*" denotes that data for 2015 are preliminary, including only January through September 2015; ACA refers to the Affordable Care Act



The ACA Allows Young Adults to Remain on a Parent's Plan, Number of Uninsured Young Adults Falls

19- to 25-years-old



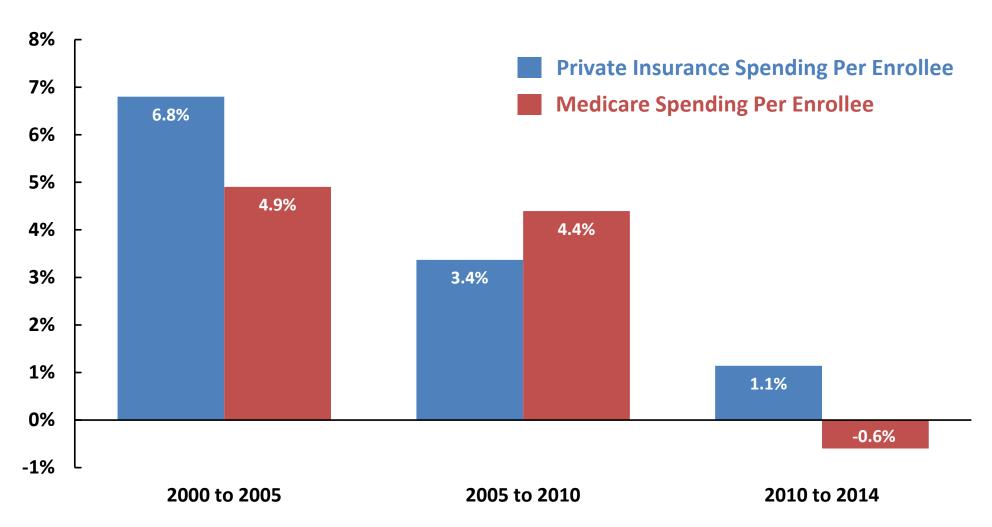
Source: JEC Democratic staff calculations using data from the Current Population Survey Annual Social and Economic Supplement (estimates may differ from Census publications due to use of the publicly accessible data)

Notes: Dotted lines denote that 2013 and 2014 data cannot be directly compared with data for previous years due to significant changes in health coverage questions; young adults insured as dependents on a privately purchased plan or employer-sponsored plan,; ACA refers to the Affordable Care Act



Health Care Spending Per Enrollee Has Slowed, Especially Since 2010

Average annual growth rate in the real value of personal health care spending per enrollee



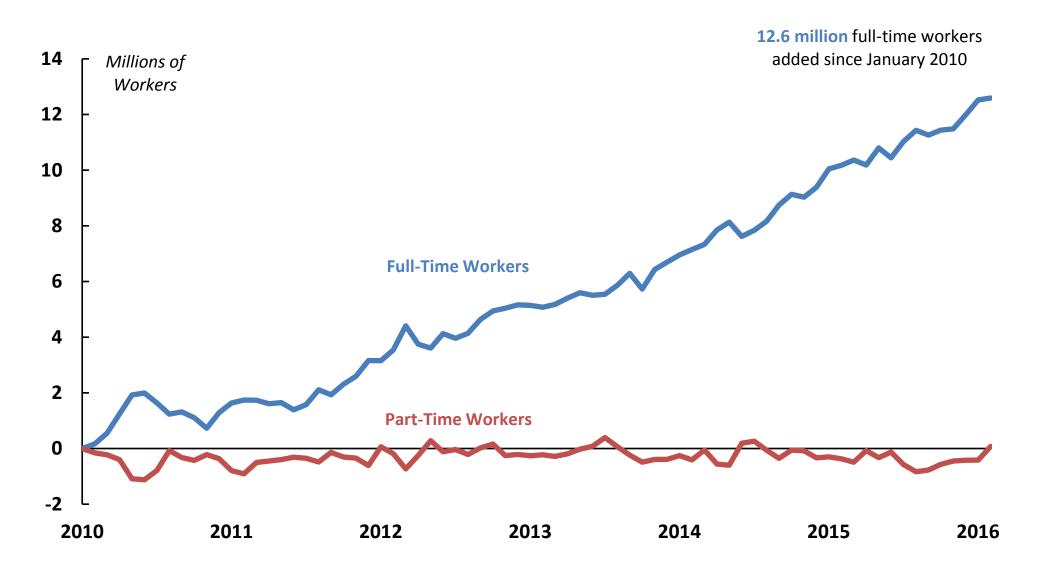
Sources: JEC Democratic staff calculations using data from the Centers for Medicare and Medicaid Services and the Bureau of Economic Analysis

Note: Health care spending is expressed in 2014 dollars using personal consumption expenditures, implicit price deflator (updates next in December 2016)



All Employment Growth Has Been Full-Time Jobs

Net change in employment, January 2010 to February 2016



Source: JEC Democratic staff calculations using data from the Bureau of Labor Statistics

(updates next on April 1, 2016) Note: Seasonally-adjusted data



Small Businesses Have Added Jobs for More Than 5 Straight Years

